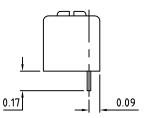
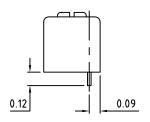




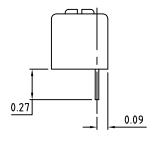
<u>02</u> – PC



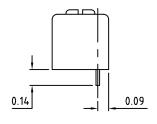
03 – Zero Trim PC



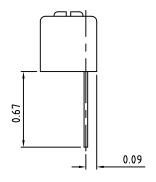
04 – Wire Wrap



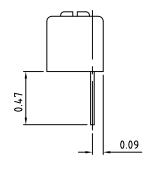
05 - Alternate PC



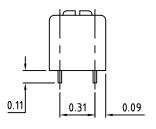
06 - Extended PC



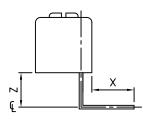
07 – Alternate Extended PC



22 – Dual PC



09 - Right Angle



Code	"X" Min	"Z" ±0.04	EBY Electro offers a wide selection of standard and custom right angle bends for single row PCB mounted terminal blocks. If the exact bend you require is not shown, contact us. Out unique right Angle Manufacturing Process allows any type of bend for the same price as a standard bend. we will give you exactly what you need, the first time and every time.
RA04	0.09"	0.10"	
RA14	0.10"	0.29"	
RA16	0.15"	0.24"	
RA18	0.20"	0.19"	
RA20	0.25"	0.14"	
RA22	0.28"	0.11"	
RA38	0.44"	0.19"	

Terminal Options

Page 2 of 3

UNLESS OTHERWISE SPECIFIED BREAK ALL SHARP EDGES AND DEBURR ALL HOLES

Part Number Configuration for 5100 Series

LIMITS: UNLESS OTHERWISED SPECIFIED HUND.±.02 FRACT.±1/64 THOU.±.005 ANGLE±1°

SCALE THIS IS A CONFIDENTIAL DRAWING AND MUSTBE TREATED AS SUCH. NO DISTRIBUTION IS ALLOWED WITHOUT WRITTEN APPROVAL BY EBY ELECTRO INC.

SIZE

Electro Inc. PLAINVIEW, NY 11803

IMPORTANT DISCLAIMER: All information provided on this print is for reference. Always perform your own tests and acquire samples | METRIC LIMITS and further information to determine product suitability. While we make effort to provide accurate information, we cannot be responsible for errors either of omission or typographical. EBY Electro, Inc. assumes no responsibility for the use or suitability of any product. All products and specifications are subject to change without prior written notice.

DRAWN _ DATE 07/12/10 CHECKED DATE **APPROVED** DATE

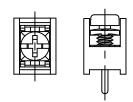
DRAWING NUMBER:

5100-0002

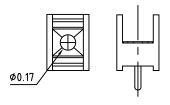
ECO# Date RoHS Compliant

N - No Mounting Ends

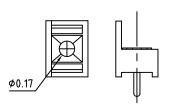




H - Ø0.17 No Plate With End Barriers



K - Ø0.17 No Plate Without Fnd Barriers



Available Screw Options

00 - No Screws

01 - Steel, Zinc Plated,

02 - Steel, Zinc plated, w/ Washer

03 - Brass, Nickel Plated

04 - Brass, Nickel Plated, w/ Washer

11 - Steel, Zinc Plated, Captive

12 - Steel, Zinc Plated, Captive, w/ Washer
13 - Brass, Nickel Plated, Captive
14 - Brass, Nickel Plated, Captive, w/ Washer
21 - Steel, Zinc Plated, Captive, Wire Ready
22 - Steel, Zinc Plated, Captive, Wire Ready, w/ Washer

23 - Brass, Nickel Plated, Captive, Wire Ready

24 - Brass, Nickel Plated, Captive, Wire Ready, w/ Washer

46 - Steel, Zinc Plated, Thread Interrupt, Wire Ready, w/ Washer

Page 3 of 3

REV.

UNLESS OTHERWISE SPECIFIED BREAK ALI SHARP EDGES AND DEBURR ALL HOLES

Part Number Configuration for 5100 Series

LIMITS: UNLESS OTHERWISED SPECIFIED HUND.±.02 FRACT.±1/64 ANGLE±1° THOU.±.005

SCALE THIS IS A CONFIDENTIAL DRAWING AND MUSTBE TREATED AS SUCH. NO DISTRIBUTION IS ALLOWED WITHOUT WRITTEN APPROVAL BY EBY ELECTRO INC.



IMPORTANT DISCLAIMER: All information provided on this print is for reference. Always perform your own tests and acquire samples and further information to determine product suitability. While we make effort to provide accurate information, we cannot be responsible for errors either of omission or typographical EBY Electro, Inc. assumes no responsibility for the use or suitability of any product. All products and specifications are subject to change without prior written notice.

ONE PLACE ±0.3 TWO PLACES ±0.10 DRAWN DATE 07/12/10 CHECKED DATE **APPROVED** DATE

SIZE

DRAWING NUMBER:

5100-0003